

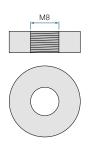
Sport & Recreatio



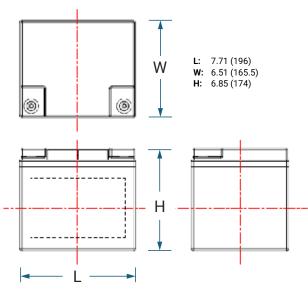
PSL-BTP-12500 12.8V 50.0 AH

Rechargeable Lithium Iron Phosphate Battery PSL BTP - LiFePO4 Bluetooth® Series

TERMINALS: (mm)



DIMENSIONS: inch (mm)



Tolerances are +/- 0.04 in. (+/- 1mm) and +/- 0.08 in. (+/- 2mm) for height dimensions. All data subject to change without notice.

CORPORATE HEADQUARTERS (USA AND INTERNATIONAL EXCLUDING EMEA)

Power-Sonic Corporation 7550 Panasonic Way, San Diego, California 92154

- T: +1 (619) 661 2020
- F: +1 (619) 661 3650
- E: customer-service@power-sonic.com
- (EMEA EUROPE, MIDDLE EAST AND AFRICA) 3 Buckingham Square, Hurricane Way, Wickford, Essex SS11 8YQ

POWER-SONIC EUROPE LIMITED

- T: +44 (0)1268 560686
- F: +44 (0)1268 560902
- E: salesEMEA@power-sonic.com

To ensure safe and efficient operation always refer to the latest edition of our Technical Manual, as published on our website © 2019. Power-Sonic Corporation. All rights reserved. All trademarks are the property of their respective owners All data subject to change without notice. E&O.E

BATTERY FEATURES

- Compact and only 40% of the weight of comparable lead acid batteries
- Up to 10 times more cycles than lead acid batteries
- Faster charging and lower self-discharge
- Delivers twice the power of lead acid batteries, even high discharge rate, while maintaining high energy capacity
- Super safe chemistry reducing the risk of explosion or • combustion due to high impact, over-charging or short circuit situation
- Rugged impact resistant ABS case and cover flame retardant to UL94:V0
- Battery Management System (BMS) controls the parameters • of the battery to provide optimum safety and performance
- · BMS enhanced design balances the battery cells and protects against overcharging and discharging
- Bluetooth® communication capability for battery status through Power Sonic app

APPROVALS

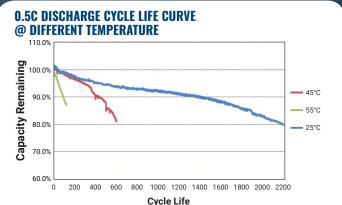
- U.L recognized
- ISO9001:2015 Quality management systems

PERFORMANCE SPECIFICATIONS

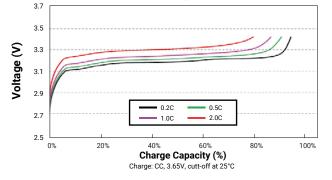
Nominal Voltage	12.8 volts
Rated Capacity	50.0 AH
Cycle Life (@DOD100%)	≤2000 cycles
Approximate Weight	14.33 lbs. (6.5kg)
Internal Resistance at 50% SOC	≤20.0 milliohms
Max Charge Current	50A
Max Discharge Current	50A
Pulse Discharge Current	150A withstand 3s
Discharge Cut-Off Voltage	10.0V
Protection/Communication	BMS and Bluetooth®
Operating Temperature Range Charge Discharge Recommended	32°F (0°C) to 113°F (45°C) -4°F (-20°C) to 140°F (60°C) 59°F (15°C) to 95°F (35°C)
Case	Flame Retardant ABS Plastic UL94:V-0
Self-Discharge Rate Residual Capacity Reversible Capacity	≤3%/month; ≤15%/year ≤1.5%/month; ≤8%/year
Power Sonic Chargers	Contact us for information on a suitable charger

power-sonic.com

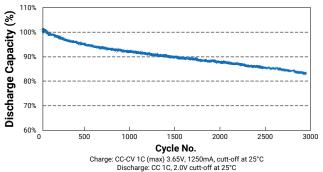




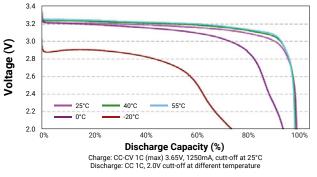
CELL CHARGE CHARACTERISTICS @ RT



CELL CYCLE LIFE CHARACTERISTICS



CELL DISCHARGE CHARACTERISTICS (@ TEMPERATURE)



To ensure safe and efficient operation always refer to the latest edition of our Technical Manual, as published on our website © 2019. Power-Sonic Corporation. All rights reserved. All trademarks are the property of their respective owners All data subject to change without notice. E&O.E

CORPORATE HEADQUARTERS (USA AND INTERNATIONAL EXCLUDING EMEA)

Power-Sonic Corporation 7550 Panasonic Way, San Diego, California 92154 T: +1 (619) 661 2020

F: +1 (619) 661 3650

E: customer-service@power-sonic.com

POWER-SONIC EUROPE LIMITED (EMEA - EUROPE, MIDDLE EAST AND AFRICA)

- 3 Buckingham Square, Hurricane Way, Wickford, Essex SS11 8YQ +44 (0)1268 560686 T:
- F: +44 (0)1268 560902
- E: salesEMEA@power-sonic.com

Rechargeable Lithium Iron Phosphate Battery PSL BTP - LiFePO4 Bluetooth® Series

PSL-BTP-12500 12.8V 50.0 AH

INTELLIGENT BATTERY MANAGEMENT SYSTEM

The PSL-BTP Series come with an intelligent battery management system which can monitor and optimize each cell during charge and discharge. This protects the battery from over-charge and over-discharge.

The BMS embeds smart balancing algorithms that control all the cells in the battery, making sure they are constantly at the same voltage level. The State of Charge (SoC) and State of Health (SoH) of each individual cell.

BUILT IN BLUETOOTH®

Monitor the State of Charge (SoC) and State of Health (SoH) of your battery from your phone or tablet.

APPLICATIONS

- Medical Mobility Solar
 - Sports & • Recreation Data Center
- Wind Transport
- Utility

BMS TECHNICAL SPECIFICATIONS

Over-charge	
Over-charge protection for each cell	3.80±0.03V
Over-charge release for each cell	3.60±0.05V
Over-charge release method	Under the release voltage
Over-discharge	
Over-discharge protection for each cell	2.50±0.05V
Over-discharge release for each cell	3.00±0.05V
Over-discharge release method	Over the release voltage
Over current	
Discharge over current protection	150A - 200A
Protection delay time	50ms-200ms
Over current release method	Release after 30s
Battery temperature	
Charge over temperature	Protection @65±5°C Release @50±5°C
Discharge over temperature	Protection @65±5°C Release @50±5°C
Charge low temperature protection	Protection @-10±5°C Release @0±5°C

FURTHER INFORMATION

Please refer to our website www.power-sonic.com for a complete range of useful downloads, such as product catalogs, material safety data sheets (MSDS), ISO certification, etc.

power-sonic.com