

## **ENERGIZER 397/396**

# **ZEROMERCURY**°

SILVER OXIDE



# **Industry Standard Dimensions**

7.90 (0.311)
7.55 (0.297)

R0.64 (0.025) Ref.
Typical

Typical

Typical

3.00 (0.118)
Minimum
2.60 (0.102)
2.30 (0.091)
2.33 (0.092) Ref.
2.08 (0.082) Ref.
Permissible deflection from a flat

0.08 (0.003) Minimum Ref. (applies to top edge of gasket or edge of crimp, whichever is higher)

DESIGNED FOR USE ON CONTINUOUS LOW DRAIN HIGH PULSE ON DEMAND

### **Specifications**

Chemical System: Silver Oxide (Zn/Ag<sub>2</sub>O)

Designation: ANSI-1164SO/1163SO, IEC-SR59

Nominal Voltage: 1.55 Volts

Typical Capacity: 32 mAh\* (to 1.2 volts)

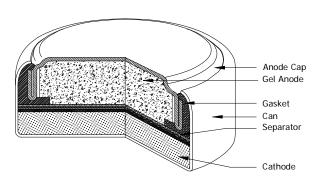
Capacity Test: 33K ohm continuous drain at 21°C

**Typical Weight:** 0.5 grams (0.018 oz.)

**Typical Volume:** 0.13 cubic centimeters (0.008 cubic inch)

Impedance (40 Hz): 15 to 25 ohms

#### **Cross Section**



## **Typical Discharge Characteristics**

Typical Performance at 21°C (70°F)

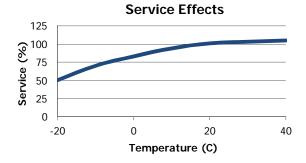
Schedule: Continuous Typical Drain @1.53V: 0.046 milliamperes Load: 33K ohm

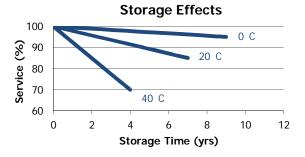


<u>Schedule</u>	Typical Drains at 1.53V	<u>Load</u>	Cutoff 1.2V
	(milliamperes)	(ohm)	(hours)
Continuous	0.046	33K	691

## **Temperature Characteristics**

Typical Performance at Low Discharge Rates





#### **Important Notice**

This datasheet contains typical information specific to products manufactured at the time of its publication.

© Energizer Holdings, Inc. - Contents herein do not constitute a warranty.

Form No. EBC - 4354B-Z Page 1 of 1

<sup>\*</sup> Varies according to the applied load, temperature, and cutoff voltage.