Ready to Go with What You Can Rely On

GL3 Pro Pistol Flashlight User Manual

Features

- 1. Made of aluminum alloy with hard anodization
- 2. CREE XP-L HI LED, max 700 lumens, with a smooth reflector, max 110m beam distance
- Visible green laser (≤5mW 520nm, passed IEC60825-1:2014)
 USB-C rechargeable, uses Li-ion 16340 battery, compatible with CR123 batteries
- 5. Quick action dual-switch and Quick-switch change fast between Light, Laser, and Strobe.
- 6. Includes MIL-STD-1913 Picatinny rail adapter and GL rail adapter
- 7. IPX7 waterproof

Size: 74.3mm/2.93" (Length) * 50.3mm/1.98" (Height) * 26mm/1.02"(Light head diameter) Weight: 110g/3.88oz

Operation

- Off, wherever the Quick-switch is >> Press and hold either dual switch>> Momentary-on, release to turn off
- Off, Quick-switch locates in the left >> Click either dual switch >> Green laser on >> Click >> Laser&Light on >> Click or press 0.3s >> turn off
- Off, Quick-switch locates in the center >> Click either dual switch >> Strobe on >> Click or press 0.3s >> Turn off
- Off, Quick-switch locates in the right >> Click either dual switch >> Light on >> Click or press 0.3s >> Turn off
- Momentary-on >> Toss the Quick-switch to a different location >> the related mode Constant-on (For example, Assuming the quick-switch locates in the center when activating the Momentary-on from off, don't release the Dual switch and toss the Quickswitch to left, the green laser will be activated constantly)
- Constant-on >> Toss the quick-switch >> Switch to the related mode fast and smoothly

Battery & Recharge

Before the first use, please remove the insulation sheet and fully charge the light.

- Included battery: 16340 650mAh *Compatible with standard CR123 batteries but the output (brightness) may vary.
- b) Max runtime: 1 Hour (Light), 6 Hours (Laser)
- Recharge: USB-C (Charge 16340 batteries ONLY)
- Charge: 5V/1.2A, fully charged in 1.5 hours d)
- Charging: the indicator will breathe blue, and turn to solid blue after fully charged
- Low battery: 2.8V, the indicator will come on red to remind.

Warning

- DO NOT point the light or laser to human eyes or animal eyes
- DO NOT point the laser to the aircrafts
- d) DO NOT look into the emitters when it's turned on
- Put it AWAY from children's reach

Packaging Content

- a) GL3 Pro Flashlight x1
- 650mAh Li-ion battery x1 (Pre-install in the flashlight) b)
- USB-C charging cable x1 c)
- d) MIL-STD-1913 Picatinny rail adapter x1
- GL rail adapter x1 e)
- L-shape M2 Allen wrench x1 f)
- g) Extra O-ring x1
- h) User manual x1
- Warranty card x1







Ready to Go with What You Can Rely On

Specifications

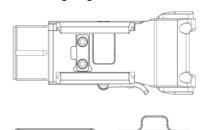
	Light	Laser	Laser & Light	Strobe
Output/Power	700lm [©]	≤5mW	700lm [©]	/
Runtime	3mins + 1 Hour	6 Hours	/	/
Intensity	3000cd (max)			
Beam Distance	110m (max)			
Impact resistance	1.5m			
Waterproof [®]	IPX7			
Laser	IEC 60825-1:2014, Class IIIa Product			

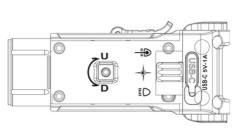
^{*}Parameters may vary from environment, battery, using method, and flashlight.

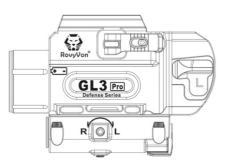
- ① Stepdown to 300 lumens in 3 minutes while working at High mode
- 2 The waterproof performance will get weaker by time as the O-rings aged

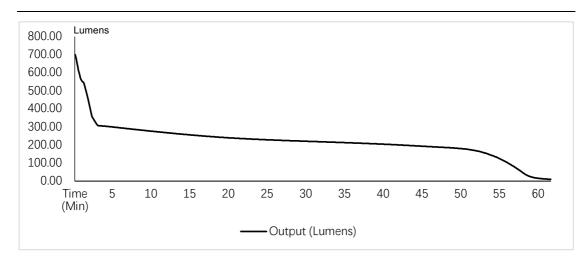












^{*}Runtime tested until the output step down to 10 lumens.





^{**}To get best performance please use the original battery that comes with the flashlight.